



Monthly Market Newsletter

Glovista Global Perspectives



This Issue:

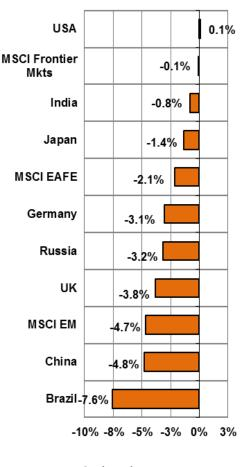
Global Perspectives	P.1
Emerging Markets Perspectives	P.6

Risk Markets Sell Off in January as Upturn in Cyclical Indicators Meets Coronavirus Pandemic along with US Primaries Risk Concerns; Glovista Cuts Risk Exposures Mid-January, Awaiting Increased Visibility

In January, risk markets sold off markedly on account of the escalating Coronavirus pandemic out of Wuhan, China (Figure 1). The sell-off in risk markets was concentrated in the last week of the month, fueled by:

- the escalation in the number of affected cases and impacted countries versus previous pandemics (e.g. SARs (2003), Swine Flu (2009), Ebola (2014), Zika (2016)) along with the response by governments around the world to curtail air travel into and out of China, the world's second largest economy – said measures were announced in the final days of January;
- Chinese markets' impending re-opening on February 3 and the uncertainty surrounding the nature of policy support (and their soon-to-be tested efficacy) aimed at stabilizing financial markets, particularly affected corporates' extraordinary liquidity squeezes resulting from working capital stress tied to disruptions in trade and services within China;
- Uncertainty surrounding the timing and magnitude at which peak cases will be reached, particularly given still unresolved questions over the transmission venues for the virus;
- Investor concerns over the finality of Chinese authorities' decision to reopen on February 9th a sizable portion of factories in the affected areas. Any deferment of said date is likely to be taken by investors as confirmation the virus' economic effects would escalate from a largely national-regional (China, emerging Asia – especially Southeast Asia) short-term demand shock to a global supply shock given China's manufacturing sector's vast dominance in the global supply chain.





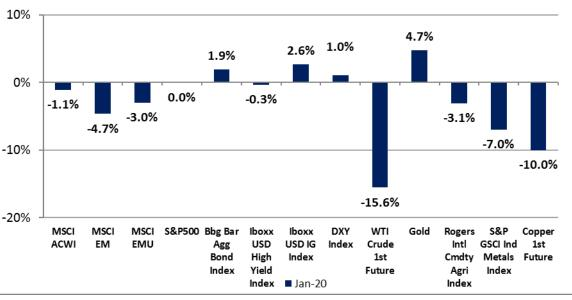
*As of January 31st, 2020



S&P500 Monthly Sector Performance – January MTD 2020*				
Sectors	% Change	FY1 PE Ratio		
Energy	-11.18%	16.0		
Materials	-6.18%	18.1		
Industrials	-0.51%	17.9		
Cons Disc	0.58%	22.0		
Cons Stap	0.20%	20.5		
Technology	3.89%	23.0		
Healthcare	- 2. 88%	15.8		
Financials	- 2.7 9%	12.9		
Utilities	6.61%	21.2		
Telecom	0.66%	17.7		
Real Estate	1.37%	40.3		
S&P500	-0.16%	18.5		

Source: Bloomberg

Figure 1. Risk Markets Sell Off in Late January, Fueled by Coronavirus Pandemic Risk Concerns



Source: Bloomberg & Glovista Calculations

In the middle of January, the Glovista investment team made the decision to cut overall risk exposure across all our strategies given three principal considerations:

- the "unknown-unknown" nature associated with pandemics history reminded us that under such conditions risk management considerations calls for speedy risk trimming actions upon the learning of such unusual occurrences;
- our assessment that around the middle of January risk markets had reached clear shortterm overbought levels, with incipient signs of technical pricing divergence (Figure 2) while signs of complacency were evident in the then prevailing low implied equity index volatility levels (Figure 3).
- The ascendancy of Bernie Sanders' candidacy in the Democratic Party primary election polls, fast approaching Joe Biden's. If sustained, such dynamic is likely to adversely affect investor sentiment as we approach the Super Tuesday primary election cycle within a few weeks.

Prior to taking on the critical question as to when and by how much to reinstate risk or cut risk further from our managed portfolios, it is important to take into consideration that the onset of the Coronavirus pandemic in early January has unfolded at a time in which:

global economic indicators have continued to firm up along with a thus far stronger than expected Q4 of 2019 earnings season in the US and Eurozone, with beat factors (versus consensus estimates) of around 4 percent at the EPS level. For example, Figure 4 illustrates the solid bounce in economic activity surprise indicators across a number of the world's major economic blocs, including: USA, major economies and especially emerging markets. For example, within the US economy context, a number of recent economic releases coming out stronger than consensus estimates includes: the University of Michigan consumer sentiment, Conference Board index of consumer confidence , home price data, US Q4 of 2019 GDP report, among others. Similarly, in the



Asia Pacific context, Taiwan and South Korea export orders momentum has been picking up early in January as has also been true of capex intentions in a number of Eurozone countries. Finally, in the cyclical semi-conductor industry, the latest string of indicators highlights an improving new orders- inventory mix backdrop, historically indicative of cyclical upturns in activity.



MSCI ACWI Net Total Return USD Index

Figure 2. Global Equities (MSCI ACWI) Manifested Overbought Levels in Mid-January while Virus Concerns Slowly Became Focus of Global Investor Attention: Cause for Risk Reduction

Apr-18

Jul-18

Oct-18

G3 central banks continue to signal, and are quite likely (in our view) to reinforce a lax policy stance over the rest of 2020, in light of the downside risks (though modest at this time) to global activity emanating from the Coronavirus pandemic. Financial conditions remain highly constructive to the outlook despite the recent tightening in credit markets (Figure 5).

Jan-19

MSCI ACWI 14 day RSI

Apr-19

Jul-19

Oct-19

The January pullback in equity prices, accompanied by a further richening of global government debt paper, has resulted in a considerable cheapening of equities versus bonds going back to the middle of October 2019 (Figure 6). While additional cheapening potential remains, the Glovista investment team believes that markets are likely to bottom out within the next several weeks both on valuation grounds as well as the average historical patterns concerning the number of weeks within which markets gauge an abatement in the rate of growth of affected cases as well the disease's mortality rate. On the latter point, it is important to note that most of those dying from the virus are individuals with compromised health status.

Glovista to Sustain Reduced Risk Exposure until Coronavirus Uncertainty Level Fades, with Overweight Service-oriented Market Tilts and High Quality Fixed Income

The above outlines the backdrop within which the global economic cycle began the year - in an acceleration mode - along with an overbought investor positioning in risk assets reached around the middle of January. The virus pandemic has

Source: Bloomberg



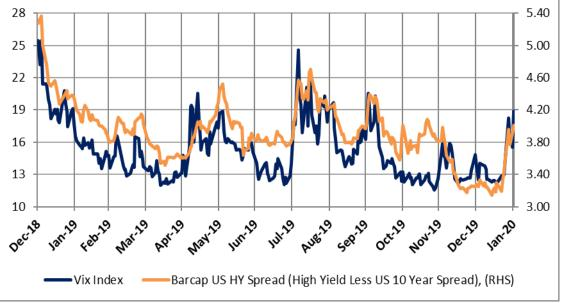
	January 31 st 2020	January MTD
		Change
Gold	1589.16	4.7%
Silver	18.0425	1.1%
Oil	51.56	-15.6%
EUR	1.1093	-1.1%
JPY	108.35	0.2%
GBP	1.3206	-0.4%
CHF	0.9634	0.3%
CAD	1.3237	-1.9%
AUD	0.6692	-4.7%
BRL	4.2828	-6.4%
MXN	18.8447	0.4%

Source: Bloomberg

Rates	January	
	31 st Levels	
1 Yr CD	1.17%	
5 Yr CD	1.4%	
30 Yr Jumbo	3.71%	
Mortgage		
5/1 Jumbo	3.06%	
Mortgage		
US Govt. 10 Year	1.5068%	
10 Yr Swap Spread	-0.055%	
Source: Bloomberg		

unleashed adverse growth expectations – of a demand shock variety at this time, but potentially of a global supply shock nature depending on the near-term course of events. Consequently, the potential for further investor anxiety over the medium- term growth outlook is non-trivial. Given that investor positioning towards risk assets still remains above average levels by the end of January, the Glovista investment team does not anticipate any meaningful raise of risk exposure over the short-term until we gain comfort on the peak in number of affected cases being reached.





Source: Bloomberg

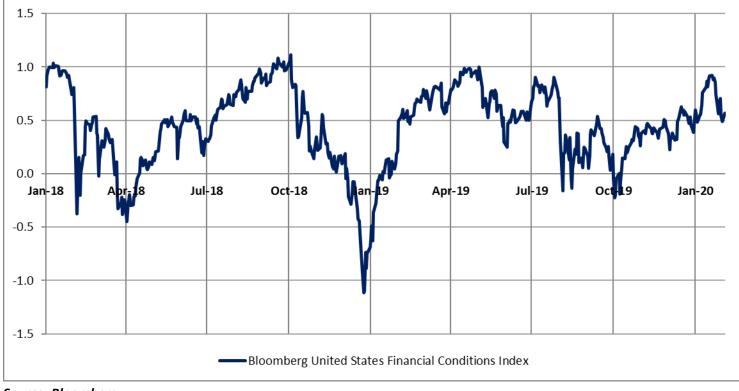




Source: Citigroup



Figure 5. US Financial Conditions Remain Constructive to the Outlook despite the Recent Tightening Stemming from Coronavirus Pandemic Concerns



Source: Bloomberg





Source: Bloomberg & Glovista Calculations

GLOVISTA

Emerging Markets Perspectives

EM Stocks Sell Off Sharply in January on Growth Concerns Fueled by Coronavirus Pandemic; Glovista Holds Overall North Asia Underweight Tilts and Overweight Tilts in India, Mexico and China IT sector

As discussed at length in our adjoining *Glovista Global Perspectives* column, in January risk markets globally were markedly impacted by the onset of the Coronovirus pandemic out of Wuhan, China offsetting the unambiguously positive turn in global cyclical economic indicators during the month.

Understandably, given the pandemic's geographic epicenter lies in China and has already extended to neighboring countries in the region (especially South Korea, Taiwan, Thailand, Philippines, among others), it comes as no surprise that such markets (and others whose external sectors are heavily integrated with China's, such as Brazil) have significantly underperformed other emerging market country indices as well as global benchmarks (Figure 7). Conversely, EM country indices whose constituents conform to non-tradable sectors (such as banks, telecoms and utilities) and whose economies are not heavily trade-oriented to China's economy, significantly outperformed the EM benchmark and in some cases the MSCI AC World index as well (e.g. India, Turkey and Mexico).

Over the course of the month, the Glovista investment team maintained a heavily overweight exposure to India and underweight exposure to China and Taiwan, positively contributing to performance. We also overweight Mexico country exposure but refrained from holding overweight allocations to Turkey on account of country specific considerations of a sovereign risk nature, including the fluid geopolitical situation permeating the Middle East region early in January – historically a risk point for Turkey.

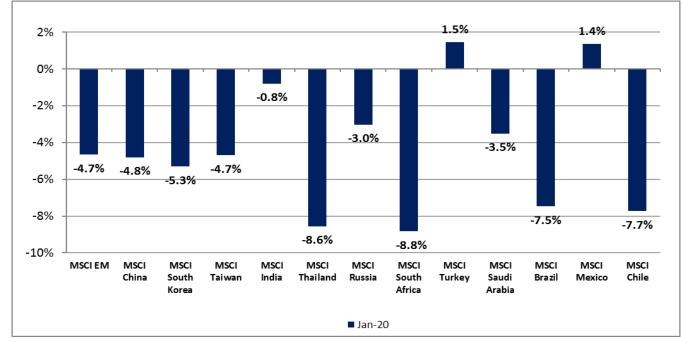


Figure 7. January 2020 Coronovirus Pandemic-led Sell-Off in EM Stocks Most Adversely Impacted Regional Economies Most Directly Interconnected with China's

Source: Bloomberg & Glovista Calculations

At the end of January, we took profits in our underweight China country allocations while also taking profits in our then large India country overweight allocation. We retain India as our largest country overweight owing to the market's attractive relative valuations, supportive policy backdrop and improving earnings outlook following last year's considerable corporate tax cuts. In addition, the recently announced budget (January 31st) is likely to reinforce the market's positive outlook.



Disclaimers:

- 1. This newsletter from Glovista is for information purposes only and this document should not be construed as an offer to sell or solicitation to buy, purchase or subscribe to any securities.
- 2. This document is for general information of Glovista clients. However, Glovista will not treat every recipient as client by virtue of their receiving this report.
- 3. This newsletter does not constitute a personal recommendation or take into account the particular investment objectives, financial situations, or needs of individual clients. The securities discussed in this document may not be suitable for all investors.
- 4. The price and value of investments referred to in this newsletter and the income arising from them are subject to market risks. Past performance is not a guide for future performance
- 5. Certain transactions including those involving futures, options, and other derivatives as well as non-investment grade securities give rise to substantial risk and are not suitable for all investors. Please ensure that you have read and understood the current risk disclosure documents before entering into any derivative transactions.
- 6. This newsletter has been prepared by Glovista based upon publicly available information and sources, believed to be reliable. Though utmost care has been taken to ensure its accuracy, no representation or warranty, express or implied, is made that it is accurate or complete.
- 7. The opinions expressed in this newsletter are subject to change without notice and Glovista is under no obligation to inform the clients when opinions or information in this report changes.
- 8. This newsletter or information contained herein does not constitute or purport to constitute investment advice and should not be reproduced, transmitted or published by the recipient. This document is for the use and consumption of the recipient only. This newsletter or any portion thereof may not be printed, sold or circulated or distributed without the written consent of Glovista.
- 9. Forward-looking statements in this newsletter are not predictions and may be subject to change without notice. Neither Glovista nor any of its directors, employees, agents or representatives shall be liable for any damages whether direct or indirect, incidental, special or consequential including lost revenue or lost profits that may arise from or in connection with the use of the information included in this newsletter.



1 Evertrust Plaza Suite 1102 Jersey City NJ 07302 Tel: 212-336-1540 Website: www.glovista.net