

Issue Monthly **134** February/21

# **Glovista Global Perspectives**



## This Issue:

| Global Perspectives           | P.1          |
|-------------------------------|--------------|
| Emerging Markets Perspectives | s <b>P.5</b> |

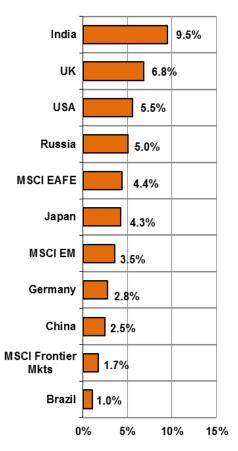
Resilient Activity Calendar, Falling Virus Infection Rates and Upsized Fiscal Stimulus Package Fuel Upward Growth Revisions along with Sharp Yield Blowout, Fueling Value Stocks' Leadership; Glovista Raises Value Tilts Early in February; Asset Class Views Unchanged

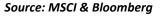
The month of February has brought about increased financial market volatility on the back of significant leadership changes within risk indices globally, in turn fueled by higher medium-term global economic growth expectations. Specifically, the combination of a resilient February activity calendar, falling virus infection rates and upsized Biden fiscal stimulus package have fueled considerable upward revisions in 2021 US and world economic growth projections. For example, Figure 1 illustrates the resilience of economic surprise activity indicators across the world's three major blocs over the past several weeks despite prevailing below-normal levels of economic mobility during such period owing to high infection rates.

That economic activity has remained resilient during the month of February speaks of the strength of underlying economic momentum as the past several months have entailed above normal shutdown levels of economic activity owing to prevailing high virus infection rates. On the virus issue, the past several weeks have offered much room for optimism as we look ahead to the balance of the year inasmuch as the pace of virus infection rate and hospitalizations have decelerated markedly across the world while the pace of vaccinations continues to progress, albeit slowly. Figure 2 illustrates the sharp deceleration of virus infections around the world over the past several weeks.

As we look ahead to the rest of the year, the fast-approaching end of winter in the northern hemisphere combined with the increased pace of vaccinations and declining infection rates help underpin heightened levels of optimism for an acceleration of







\*As of February 24th, 2021



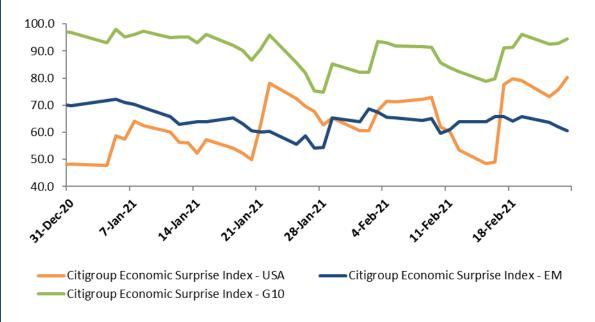
| S&P500 Monthly Sector<br>Performance – February<br>MTD 2021* |             |                    |
|--|-------------|--------------------|
| Sectors  | %<br>Change | FY1<br>PE<br>Ratio |
| Energy   | 26.87%      | 30.0               |
| Materials  | 7.65%       | 20.7               |
| Industrials  | 9.88%       | 26.3               |
| Cons Disc  | 2.11%       | 35.5               |
| Cons Stap  | 1.28%       | 20.3               |
| Technology   | 4.15%       | 28.0               |
| Healthcare   | -0.43%      | 16.3               |
| Financials   | 15.70%      | 15.5               |
| Utilities  | -3.83%      | 17.0               |
| Telecom  | 8.94%       | 23.3               |
| Real Estate  | 4.98%       | 50.3               |
| S&P500   | 5.69%       | 22.9               |

\*As of February 24th, 2021

Source: Bloomberg

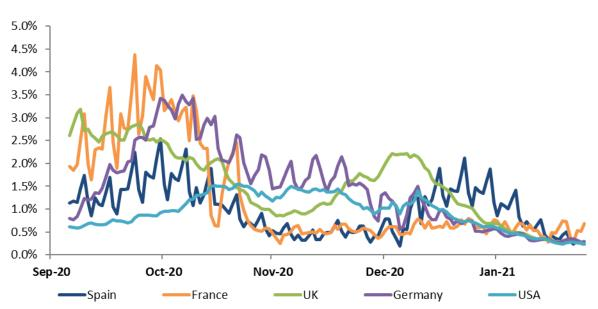
economic growth during the year's second half. Such expectations have begun to be reflected these past several weeks across the world's bond, currency and equity markets. For example, Figure 3 highlights the sharp blowout in nominal and implied US real bond yields over the past several weeks.

# Figure 1. February Economic Calendar's Resilience Despite Elevated Shutdown Levels: Citi Economic Surprise Indicators for USA, Major Economies and Emerging Market Economies



#### Source: Citigroup

# *Figure 2. Virus Infection Rates Record Sharp Declines in February across Most of the World's Regions*

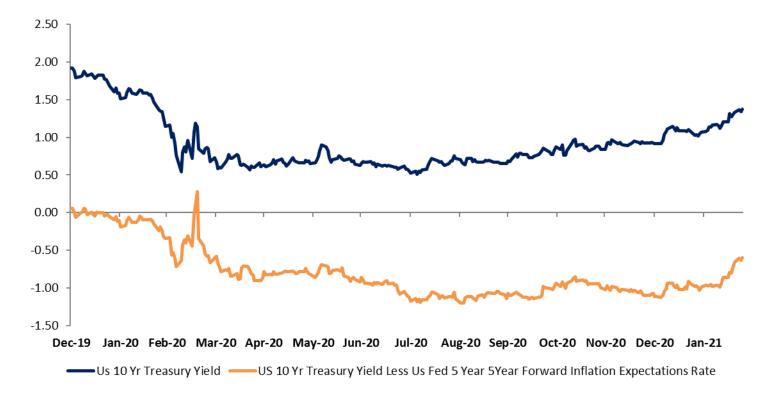


### Source: Bloomberg & Glovista Calculations

Such heightened economic growth expectations have been also manifested in a sharp upturn in relative return performance momentum between value and growth stocks (Figure 4).

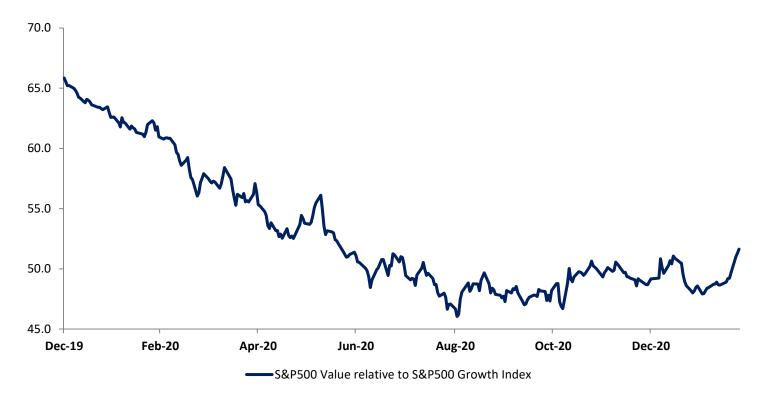


Figure 3. Upsized Economic Growth Expectations Fuel Sharp Rise in Nominal and Implied Real Bond Yields in February



### Source: Bloomberg & Glovista Calculations

Figure 4. Increased Economic Growth Expectations Fuel Sharp Performance Reversal in favor of Value Stocks during the Month of February



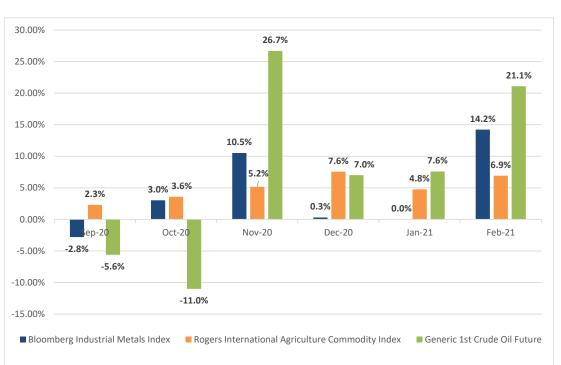
Source: Bloomberg and Glovista Calculations



| February<br>24 <sup>th</sup> 2021 | February<br>MTD<br>Change  |
|-----------------------------------|--|
| 1805.06                           | -2.3%  |
| 27.9528                           | 3.6%   |
| 63.22                             | 21.1%  |
| 1.2166                            | 0.2%   |
| 105.87                            | -1.1%  |
| 1.4141                            | 3.2%   |
| 0.9065                            | -1.8%  |
| 1.2513                            | 2.1%   |
| 0.7968                            | 4.2%   |
| 5.4156                            | 1.0%   |
| 20.3775                           | 1.0%   |
|                                   | 24 <sup>th</sup> 2021<br>1805.06<br>27.9528<br>63.22<br>1.2166<br>105.87<br>1.4141<br>0.9065<br>1.2513<br>0.7968<br>5.4156 |

| Rates             | February                |
|-------------------|-------------------------|
|                   | 24 <sup>th</sup> Levels |
| 1 Yr CD           | 0.34%                   |
| 5 Yr CD           | 0.45%                   |
| 30 Yr Jumbo       | 3.18%                   |
| Mortgage          | 5.18%                   |
| 5/1 Jumbo         | 2.95%                   |
| Mortgage          | 2.95%                   |
| US Govt. 10 Year  | 1.38%                   |
| 10 Yr Swap Spread | 0.06%                   |

Beyond the clear impact exerted by heightened economic growth expectations on market internals, the prevailing combination of highly supportive fiscal and monetary policies at such expansionary juncture of the business cycle has carried powerful reflationary dynamics, cutting across the soft, energy and industrial metal areas of the global commodity markets. For example, Figure 5 illustrates the acceleration in February of the multi-month commodity price reflationary dynamic permeating various sectors of the commodities space.



# Figure 5. Increased Economic Growth Expectations Fuel Continued Commodity Price Reflation

#### Source: Bloomberg & Glovista calculations

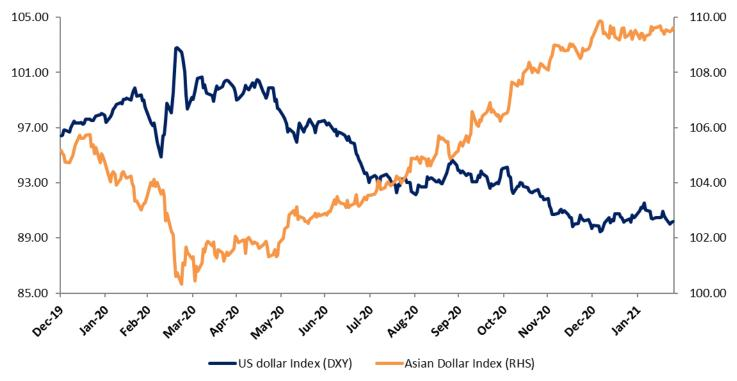
The powerful reflationary and expansionary dynamics impacting the global economy continue to unfold under a weak US Dollar regime. Figure 6 illustrates the US Dollar's inability to record even modestly sized bounces off medium-term oversold levels. This is especially the case versus emerging market currencies. In our view, such state of affairs owes much not only to the US Federal Reserve's commitment to sustain overly loose financial conditions well into 2023 but also to the US economy's poor managing of the pandemic, especially versus Asia Pacific regional economies.

## Glovista Raises Value Tilts Early in February on Signs of Positive Economic Growth Surprises; Favorable Equities' Asset Class Outlook Sustained

We view the recent increase in market volatility as part of an ongoing medium-term rotation in market internals in favor of value-oriented sectors and market indices as global economic momentum picks up on the back of (a) continued normalization in economic activity as virus infection rates abate and the pace of vaccination picks up



Figure 6. US Dollar Fails to Post Even Short-term Bounces Off Powerful Medium-term Oversold Conditions: Testimony to Powerful Underlying Financial Conditions and Real Economy Backdrop



#### Source: Bloomberg

globally, (b) continued support of economic policy globally (via fiscal and monetary policy measures) and (c) the contribution of powerful reflationary boost factors, including the weak US Dollar cycle and pent-up demand following over a year of reduced activity momentum globally, at a juncture in which personal savings hover at well above average historical levels.

Owing to such positive medium-term economic outlook, the Glovista investment team sustains a constructive outlook towards the equities asset class, particularly selected international value sectors (especially emerging markets, with growing interest in Japanese equities) along with high quality growth industries in the US market, financials and selected industrials sector stocks. On the fixed income side, we continue to favor underweight duration exposure and overweight exposure to high quality names on account of relative valuations. Finally, within the commodities domain, the constructive outlook on the global activity cycle increasingly favors a rotation from the precious metals to the industrial metals space. We have favored exposure to such themes via equity plays.

### **Emerging Markets Perspectives**

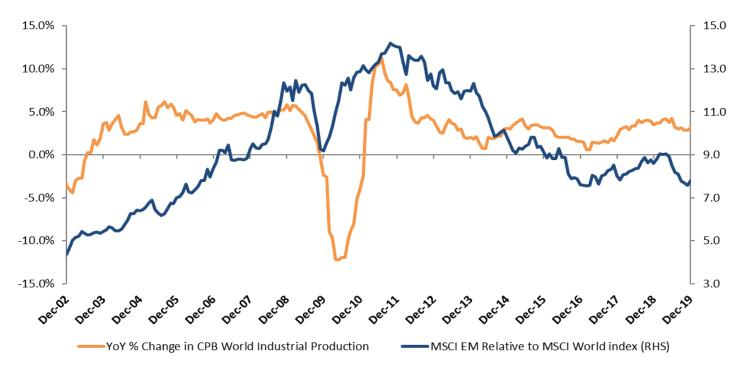
# Glovista Upgrades India, Russia and Selected LatAm Indices via China Market Downgrade on Improving Macro Backdrop Fueling Support to Value Oriented Markets

As discussed above, the month of February has been highly supportive of value stocks – as well as value factor dominated sectors and market indices - given clear signs of economic resilience globally along with indications of sustained deceleration of virus infections and accelerated vaccination programs around the world.

Said shift in the global macro environment carries especially beneficial implications to the emerging market equities asset class owing to several considerations, including:



Figure 7. EM Equities' Large Beta to Global Cycle Bodes Favorably for the Asset Class in 2021



Source: MSCI, CPB Netherlands, Bloomberg and Glovista Calculations

- Emerging market economies' larger sensitivity (in terms of GDP, revenue and earnings growth) to shifts in the global economic cycle, particularly at the current juncture owing to the emerging Asia region's vastly superior management of the pandemic versus their developed country peers (Figure 7);
- The powerful global reflationary effects exerted by continued US Dollar weakness a 'stylized fact' evidenced throughout multiple cyclical acceleration phases over the post-War period, particularly at the current juncture in which the US Dollar carries exceedingly low yields – should lend disproportionately outsized support to top and bottom-line growth of emerging market corporates, including those domiciled in commodity exporting regions, such as Latin America and EMEA;
- Continued US Dollar weakness should favor emerging market equities, beyond the typical business cycle effects, through balance sheet and income statement channels as a number of emerging market corporates hold US Dollar denominated debt.

Beyond the above-mentioned considerations, it is useful to note that, in contrast to prior historical periods, global investors' exposure levels to EM equities hovers at exceedingly low levels. For example, recent investor surveys suggest Western institutional investors' average exposure to EM equities hover at around 7 percent versus the asset class' benchmark weighting of close to 13 percent of global equity indices (MSCI ACWI).

That the current juncture is one in which (a) the asset class is trading at cheap relative valuation levels and (b) macro and policy considerations strongly suggest significant top- and bottom-line outperformance for EM corporates over the coming 24 months translate into an especially auspicious outlook for the asset class over the coming years, even if the US Dollar does not decline meaningfully from current levels.

Over the past several weeks, the Glovista investment team raised exposure to value-oriented markets in EMEA (e.g. Russia), Asia (India) and Latin America (e.g. Chile) on the back of our macro assessments discussed above along with firming top-line and bottom-line fundamental developments out of some of the bellwether companies domiciled in such markets. We funded such upgrades via a cut in our China country weighting from overweight to underweight. We have retained underweight allocations to Middle Eastern and Central European markets.



#### Disclaimers:

- 1. This newsletter from Glovista is for information purposes only and this document should not be construed as an offer to sell or solicitation to buy, purchase or subscribe to any securities.
- 2. This document is for general information of Glovista clients. However, Glovista will not treat every recipient as client by virtue of their receiving this report.
- 3. This newsletter does not constitute a personal recommendation or take into account the particular investment objectives, financial situations, or needs of individual clients. The securities discussed in this document may not be suitable for all investors.
- 4. The price and value of investments referred to in this newsletter and the income arising from them are subject to market risks. Past performance is not a guide for future performance
- 5. Certain transactions including those involving futures, options, and other derivatives as well as non-investment grade securities give rise to substantial risk and are not suitable for all investors. Please ensure that you have read and understood the current risk disclosure documents before entering into any derivative transactions.
- 6. This newsletter has been prepared by Glovista based upon publicly available information and sources, believed to be reliable. Though utmost care has been taken to ensure its accuracy, no representation or warranty, express or implied, is made that it is accurate or complete.
- 7. The opinions expressed in this newsletter are subject to change without notice and Glovista is under no obligation to inform the clients when opinions or information in this report changes.
- 8. This newsletter or information contained herein does not constitute or purport to constitute investment advice and should not be reproduced, transmitted or published by the recipient. This document is for the use and consumption of the recipient only. This newsletter or any portion thereof may not be printed, sold or circulated or distributed without the written consent of Glovista.
- 9. Forward-looking statements in this newsletter are not predictions and may be subject to change without notice. Neither Glovista nor any of its directors, employees, agents or representatives shall be liable for any damages whether direct or indirect, incidental, special or consequential including lost revenue or lost profits that may arise from or in connection with the use of the information included in this newsletter.



1 Evertrust Plaza Suite 1102 Jersey City NJ 07302 Tel: 212-336-1540 Website: <u>www.glovista.net</u>